

# **1A,100V Schottky Barrier Rectifier**

#### **Features**

- Low leakage current
- Schottky barrier diode
- Low forward voltage drop
- Moisture sensitivity: level 1, per J-STD-020
- Halogen-free according to IEC 61249-2-21 definition
- High temperature soldering guaranteed: 260°C/10 seconds
- AEC-Q101 qualified



#### **Applications**

For use in low voltage, high frequency inverters, free-wheeling and polarity protection application.

Maximum Ratings & Electrical Characteristics(TA=25°C unless otherwise noted)			
Parameter	Symbol	ASGP011BSL	Unit
Maximum repetitive peak reverse voltage	Vrrm	100	V
Maximum RMS voltage	Vrms	70	V
Maximum DC blocking voltage	V <sub>DC</sub>	100	V
Maximum average forward rectified current	IF(AV)	1	А
Peak forward surge current,8.3ms single half sine-wave superimposed on rated load per diode	Ifsm	30	A
Operating junction temperature range	TJ	-55 to +150	°C
Storage temperature range	Tstg	-55 to +150	°C

Thermal-Mechanical Specifications (TA=25°C unless otherwise noted)			
Parameter	Symbol	Тур	Unit
Thermal Resistance, Junction to Ambient	R <sub>0JA</sub>	120	°C /W
Thermal Resistance, Junction to Case	Rejc	40	°C /W
Thermal Resistance, Junction to Lead	Rejl	40	°C /W



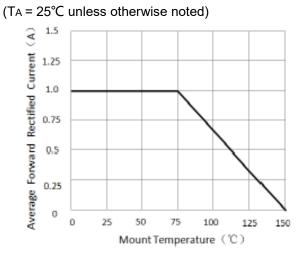
Electrical Specifications (TA=25°C unless otherwise noted)				
Parameter	Symbol	Test Conditions	SGP011BSL	Unit
Forward Drop Voltage	VF	I⊧=1A	0.80	V
Reverse leakage current @V <sub>R</sub>	I <sub>R</sub>	TJ =25℃	20	uA
Typical junction capacitance	CJ	4.0 V 1 MHZ	24	pF

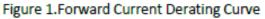
Note:

1. Mounted on copper pad area of 0.2x0.2" (5.0 x 5.0mm) to each terminal.



### **Ratings and Characteristics Curves**





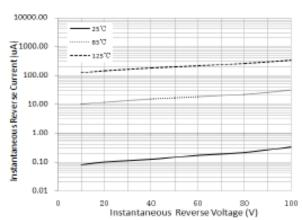


Figure 3. Typical Reverse Characteristics

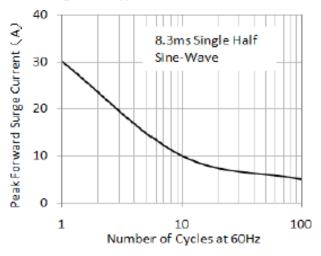


Figure 5.Maximum Non-Repetitive Peak Forward Surge Current

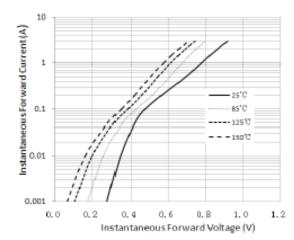


Figure 2. Typical Instantaneous Forward Characteristics

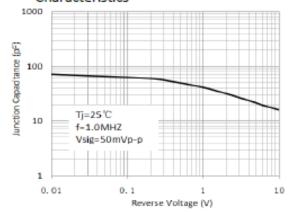


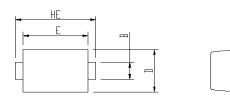
Figure 4. Typical Junction Capacitance



# Package Outline Dimensions

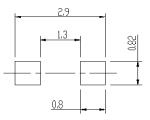
in inches (millimeters)

# eSGP (SOD-323F)



Package	Unit:mm		Unit:inch	
eSGP	MIN	MAX	MIN	MAX
А	0.9	1.08	0.035	0.043
В	0.5	0.7	0.020	0.028
С	0.1	0.25	0.004	0.010
D	1.4	1.6	0.055	0.063
E	2.0	2.2	0.079	0.087
L	0.35	0.65	0.014	0.026
HE	2.4	2.8	0.094	0.110

Soldering footprint



# **Revision History**

Document Version	Date of release	Discroption of changes
Rev.A	2021.06.01	Released Datasheet
Rev.B	2023.10.24	Modify document format



### **Disclaimers**

These materials are intended as a reference to assist our customers in the selection of the Suzhou Good-Ark product best suited to the customer's application; they do not convey any license under any intellectual property rights, or any other rights, belonging to Suzhou Good-Ark Electronics Co., Ltd.or a third party.

Suzhou Good-Ark Electronics Co., Ltd. assumes no responsibility for any damage, or infringement of any thirdparty's rights, originating in the use of any product data, diagrams, charts, programs, algorithms, or circuit application examples contained in these materials.

All information contained in these materials, including product data, diagrams, charts, programs and algorithms represents information on products at the time of publication of these materials, and are subject to change by Suzhou Good-Ark Electronics Co., Ltd. without notice due to product improvements or other reasons. It is therefore recommended that customers contact Suzhou Good-Ark Electronics Co., Ltd. or an authorized Suzhou Good-Ark Electronics Co., Ltd. for the latest product information before purchasing a product listed herein. The information described here may contain technical inaccuracies or typographical errors. Suzhou Good-Ark Electronics Co., Ltd. assumes no responsibility for any damage, liability, or other loss rising from these inaccuracies or errors. Please also pay attention to information published by Suzhou Good-Ark Electronics Co., Ltd. by various means, including our website home page. (http://www.goodark.com)

When using any or all of the information contained in these materials, including product data, diagrams, charts, programs, and algorithms, Please be sure to evaluate all information as a total system before making a final decision on the applicability of the information and products. Suzhou Good-Ark Electronics Co., Ltd. assumes no responsibility for any damage, liability or other loss resulting from the information contained herein.

The prior written approval of Suzhou Good-Ark Electronics Co., Ltd. is necessary to reprint or reproduce in whole or in part these materials.

Please contact Suzhou Good-Ark Electronics Co., Ltd. or an authorized distributor for further details on these materials or the products contained herein.